MONTHLY OPERATIONS REPORT

| | | | Percent | | Percent |
|------------------------|-------------|-------------|---------|-------------|---------|
| | Mar-19 | Feb-19 | Change | Mar-18 | Change |
| PASSENGERS | | | | | |
| Adult | 121,377 | 126,493 | -4.0% | 126,713 | -4.2% |
| Senior | 1,909 | 1,613 | 18.4% | 2,000 | -4.6% |
| Disabled | 849 | 704 | 20.6% | 1,021 | -16.8% |
| Wheelchair | 321 | 240 | 33.8% | 364 | -11.8% |
| Child | 11,386 | 12,610 | -9.7% | 12,940 | -12.0% |
| Child under 5 | 466 | 284 | 64.1% | 378 | 23.3% |
| Total Passengers | 136,308 | 141,944 | -4.0% | 143,416 | -5.0% |
| | | | | | |
| | | | | | |
| FARES | \$33,512.75 | \$33,706.85 | -0.6% | \$31,020.80 | 8.0% |
| | | | | | |
| SERVICE MILES | 83,360 | 73,028 | 14.1% | 87,741 | -5.0% |
| | | | | | |
| SERVICE HOURS | 5,254 | 4,874 | 7.8% | 5,464 | -3.9% |
| | | | | | |
| Passengers per Hour | 25.95 | 29.12 | -10.9% | 26.25 | -1.1% |

RIDERSHIP COMPARISON

REPORT MONTH - THIS YEAR/LAST YEAR

| Route | Mar-19 | Mar-18 | Variance | % Change |
|-----------------------|---------|---------|----------|----------|
| Mammoth Express | 534 | 398 | 136 | 34.2% |
| Lone Pine to Bishop | 241 | 220 | 21 | 9.5% |
| Lone Pine DAR | 367 | 442 | -75 | -17.0% |
| Тесора | 9 | 8 | 1 | 12.5% |
| Walker DAR | 98 | 183 | -85 | -46.4% |
| Bridgeport to G'Ville | 14 | 30 | -16 | -53.3% |
| Benton to Bishop | 22 | 35 | -13 | -37.1% |
| Bishop DAR | 3,663 | 3,925 | -262 | -6.7% |
| Nite Rider | 373 | 322 | 51 | 15.8% |
| Mammoth FR | 27,342 | 26,169 | 1,173 | 4.5% |
| Mammoth DAR | 605 | 378 | 227 | 60.1% |
| Reno | 524 | 485 | 39 | 8.0% |
| Lancaster | 451 | 390 | 61 | 15.6% |
| MMSA | 101,410 | 110,104 | -8,694 | -7.9% |
| TOTALS | 136,308 | 143,416 | -7,108 | -5.0% |

| PASSENG | ERS P | ER SER | VICE HOU | IR . |
|-----------------------|-----------|---------|-----------------|------------|
| REPORT MONTH | - THIS YE | AR/LAST | YEAR | PAX MILES/ |
| Route | Mar-19 | Mar-18 | % Change | SVC HOUR |
| Mammoth Express | 6.99 | 4.72 | 48.0% | |
| Lone Pine to Bishop | 2.32 | 2.15 | 7.8% | |
| Lone Pine DAR | 2.50 | 2.87 | -13.0% | |
| Тесора | 0.78 | 0.74 | 4.4% | |
| Walker DAR | 0.62 | 1.10 | -43.7% | |
| Bridgeport to G'Ville | 0.57 | 1.35 | -57.6% | |
| Benton to Bishop | 1.63 | 2.22 | -26.5% | |
| Bishop DAR | 4.05 | 4.11 | -1.5% | |
| Nite Rider | 5.04 | 4.77 | 5.7% | |
| Mammoth FR | 30.12 | 27.90 | 8.0% | |
| Mammoth DAR | 3.32 | 2.05 | 61.5% | |
| Reno | 1.93 | 1.65 | 16.9% | 165.13 |
| Lancaster | 2.05 | 1.69 | 21.1% | 222.96 |
| MMSA | 50.03 | 51.46 | -2.8% | |
| Total | 25.95 | 26.25 | -1.1% | |

| Route | Fares | Adults | Snr | Dis | W/C | Child | Free | Total Pax | Yd Hrs | Svc Hours | Yd Mi | SVC MILES | AVG FARE | REV/SVC MILE | PAX / SVC HR | MI/SVC HR | PAX / SVC MI |
|--------------------------|-------------|---------|-------|-----|-----|--------|------|--------------|-----------|--------------|--------|--------------|-------------|-----------------|-----------------|--------------|-----------------|
| Mar-19 | | | | | | | | | | | | | | | | | |
| Mammoth Express | \$2,819.50 | 474 | 36 | 4 | 5 | 13 | 2 | 534 | 90 | 76 | 3,654 | 3,566 | 5.28 | .79 | 6.99 | 47.9 | 0.15 |
| Lone Pine Express | \$1,147.50 | 108 | 83 | 24 | 24 | 2 | 0 | 241 | 124 | 104 | 5,001 | 4,682 | 4.76 | .25 | 2.32 | 48.1 | 0.05 |
| Lone Pine DAR | \$944.00 | 11 | 206 | 63 | 26 | 61 | 0 | 367 | 154 | 147 | 1,792 | 1,788 | 2.57 | .53 | 2.50 | 12.2 | 0.21 |
| Тесора | \$45.00 | 0 | 9 | 0 | 0 | 0 | 0 | 9 | 12 | 12 | 316 | 316 | 5.00 | .14 | .78 | 27.3 | 0.03 |
| Walker DAR | \$240.60 | 0 | 3 | 94 | 0 | 1 | 0 | 98 | 168 | 158 | 720 | 597 | 2.46 | .40 | .62 | 4.6 | 0.16 |
| Bridgeport to G'Ville | \$98.00 | 0 | 2 | 12 | 0 | 0 | 0 | 14 | 30 | 25 | 853 | 560 | 7.00 | .18 | .57 | 34.8 | 0.03 |
| Benton to Bishop | \$114.00 | 8 | 9 | 3 | 0 | 0 | 2 | 22 | 27 | 13 | 1,185 | 601 | 5.18 | .19 | 1.63 | 87.9 | 0.04 |
| Specials | \$0.00 | 218 | 0 | 0 | 0 | 0 | 0 | 218 | 34 | 32 | 76 | 59 | N/A | N/A | | | |
| Bishop DAR | \$8,305.10 | 1,281 | 1,360 | 547 | 220 | 44 | 211 | 3,663 | 971 | 905 | 10,120 | 9,411 | 2.27 | .88 | 4.05 | 11.2 | 0.39 |
| Nite Rider | \$1,462.60 | 262 | 37 | 43 | 10 | 10 | 11 | 373 | 75 | 74 | 933 | 897 | 3.92 | 1.63 | 5.04 | 12.6 | 0.42 |
| Mammoth FR | \$0.00 | 25,156 | 0 | 1 | 0 | 2,185 | 0 | 27,342 | 960 | 908 | 11,894 | 11,227 | N/A | N/A | 30.12 | 13.1 | 2.44 |
| Mammoth DAR | \$985.20 | 318 | 28 | 0 | 19 | 9 | 231 | 605 | 183 | 182 | 831 | 721 | 1.63 | 1.37 | 3.32 | 4.6 | 0.84 |
| Reno | \$9,754.50 | 391 | 68 | 34 | 10 | 18 | 3 | 524 | 290 | 272 | 11,624 | 11,325 | 18.62 | .86 | 1.93 | 42.8 | 0.05 |
| Lancaster | \$7,581.75 | 328 | 68 | 22 | 7 | 20 | 6 | 451 | 245 | 220 | 10,716 | 10,533 | 16.81 | .72 | 2.05 | 48.6 | 0.04 |
| MMSA | \$0.00 | 92,385 | 0 | 2 | 0 | 9,023 | 0 | 101,410 | 2,130 | 2,027 | 25,726 | 24,412 | N/A | N/A | 50.03 | 12.7 | 4.15 |
| June Lake Shuttle | \$15.00 | 437 | 0 | 0 | 0 | 0 | 0 | 437 | 118 | 99 | 2,944 | 2,665 | .03 | .01 | 4.43 | 29.8 | 0.16 |
| Total | \$33,512.75 | 121,377 | 1,909 | 849 | 321 | 11,386 | 466 | 136,308 | 5,610 | 5,254 | 88,385 | 83,360 | .25 | .40 | 25.95 | 16.8 | 1.64 |

| Mar-18 | | | | | | | | | | | | | | | | | |
|-----------------------|-------------|---------|-------|-------|-----|--------|-----|---------|-------|-------|--------|--------|-------|------|-------|------|------|
| Mammoth Express | \$2,202.00 | 344 | 43 | 2 | 0 | 3 | 6 | 398 | 102 | 84 | 4,003 | 3,887 | 5.53 | .57 | 4.72 | 47.5 | 0.10 |
| Lone Pine Express | \$1,076.25 | 102 | 71 | 38 | 4 | 3 | 2 | 220 | 128 | 102 | 5,450 | 4,829 | 4.89 | .22 | 2.15 | 53.3 | 0.05 |
| Lone Pine DAR | \$1,092.80 | 20 | 265 | 76 | 18 | 63 | 0 | 442 | 161 | 154 | 1,951 | 1,951 | 2.47 | .56 | 2.87 | 12.7 | 0.23 |
| Тесора | \$40.00 | 0 | 8 | 0 | 0 | 0 | 0 | 8 | 11 | 11 | 328 | 328 | 5.00 | .12 | .74 | 30.5 | 0.02 |
| Walker DAR | \$521.60 | 10 | 19 | 154 | 0 | 0 | 0 | 183 | 176 | 166 | 1,249 | 1,150 | 2.85 | .45 | 1.10 | 7.5 | 0.16 |
| Bridgeport to G'Ville | \$186.00 | 0 | 30 | 0 | 0 | 0 | 0 | 30 | 26 | 22 | 602 | 439 | 6.20 | .42 | 1.35 | 27.1 | 0.07 |
| Benton to Bishop | \$193.50 | 8 | 18 | 9 | 0 | 0 | 0 | 35 | 34 | 16 | 1,455 | 715 | 5.53 | .27 | 2.22 | 92.3 | 0.05 |
| Specials | \$0.00 | 110 | 0 | 53 | 0 | 0 | 0 | 163 | 13 | 12 | 126 | 109 | N/A | N/A | | | |
| Bishop DAR | \$8,782.00 | 1,387 | 1,348 | 503 | 324 | 121 | 242 | 3,925 | 1,020 | 956 | 10,997 | 10,094 | 2.24 | .87 | 4.11 | 11.5 | 0.39 |
| Nite Rider | \$1,262.40 | 220 | 23 | 51 | 17 | 2 | 9 | 322 | 68 | 68 | 986 | 986 | 3.92 | 1.28 | 4.77 | 14.6 | 0.33 |
| Mammoth FR | \$0.00 | 24,128 | 0 | 8 | 0 | 2,033 | 0 | 26,169 | 992 | 938 | 12,903 | 12,195 | N/A | N/A | 27.90 | 13.8 | 2.15 |
| Mammoth DAR | \$781.00 | 217 | 14 | 33 | 0 | 3 | 111 | 378 | 186 | 184 | 705 | 612 | 2.07 | 1.28 | 2.05 | 3.8 | 0.62 |
| Reno | \$8,538.75 | 320 | 88 | 48 | 1 | 24 | 4 | 485 | 333 | 294 | 13,391 | 12,248 | 17.61 | .70 | 1.65 | 45.5 | 0.04 |
| Lancaster | \$6,289.50 | 264 | 73 | 42 | 0 | 7 | 4 | 390 | 255 | 231 | 11,200 | 10,991 | 16.13 | .57 | 1.69 | 48.5 | 0.04 |
| MMSA | \$0.00 | 99,423 | 0 | 4 | 0 | 10,677 | 0 | 110,104 | 2,267 | 2,140 | 26,281 | 24,853 | .00 | .00 | 51.46 | 12.3 | 4.43 |
| June Lake Shuttle | \$55.00 | 160 | 0 | 0 | 0 | 4 | 0 | 164 | 106 | 88 | 2,603 | 2,354 | .34 | .02 | 1.86 | 29.5 | 0.07 |
| Total | \$31,020.80 | 126,713 | 2,000 | 1,021 | 364 | 12,940 | 378 | 143,416 | 5,878 | 5,464 | 94,230 | 87,741 | .22 | .35 | 26.25 | 17.2 | 1.63 |

| | VARIANCE BY ROUTE (RAW NUMBERS) – March 2019 to March 2018 | | | | | | | | | | | | | | | | |
|-----------------------|--|--------|-----|-----|------|--------|------|-----------|-------------|--------------|-------------|--------------|-------------|-----------------|-----------------|-------------------|-----------------|
| ROUTES | FARES | ADULTS | SNR | DIS | W/C | CHILD | FREE | TOTAL PAX | YD HOURS | SVC HOURS | YD MILES | SVC MILES | AVG FARE | REV/SVC MILE | PAX / SVC HR | MI / SVC HR | PAX / SVC MI |
| Mammoth Express | \$617.50 | 130 | -7 | 2 | 5 | 10 | -4 | 136 | -12 | -8 | -349 | -321 | -0.25 | 0.22 | 2.27 | 0.34 | 0.05 |
| Lone Pine Express | \$71.25 | 6 | 12 | -14 | 20 | -1 | -2 | 21 | -4 | 2 | -449 | -147 | -0.13 | 0.02 | 0.17 | -5.15 | 0.01 |
| Lone Pine DAR | -\$148.80 | -9 | -59 | -13 | 8 | -2 | 0 | -75 | -7 | -7 | -159 | -163 | 0.10 | -0.03 | -0.37 | -0.48 | -0.02 |
| Тесора | \$5.00 | 0 | 1 | 0 | 0 | 0 | 0 | 1 | 1 | 1 | -12 | -12 | 0.00 | 0.02 | 0.03 | -3.23 | 0.00 |
| Walker DAR | -\$281.00 | -10 | -16 | -60 | 0 | 1 | 0 | -85 | -8 | -8 | -529 | -553 | -0.40 | -0.05 | -0.48 | -2.97 | 0.01 |
| Bridgeport to G'Ville | -\$88.00 | 0 | -28 | 12 | 0 | 0 | 0 | -16 | 4 | 2 | 251 | 121 | 0.80 | -0.25 | -0.78 | 7.76 | -0.04 |
| Benton to Bishop | -\$79.50 | 0 | -9 | -6 | 0 | 0 | 2 | -13 | -7 | -2 | -270 | -114 | -0.35 | -0.08 | -0.59 | -4.40 | -0.01 |
| Bishop DAR | -\$476.90 | -106 | 12 | 44 | -104 | -77 | -31 | -262 | -49 | -50 | -877 | -683 | 0.03 | 0.01 | -0.06 | -0.33 | 0.00 |
| Nite Rider | \$200.20 | 42 | 14 | -8 | -7 | 8 | 2 | 51 | 7 | 7 | -53 | -89 | 0.00 | 0.35 | 0.27 | -2.00 | 0.09 |
| Mammoth FR | \$0.00 | 1028 | 0 | -7 | 0 | 152 | 0 | 1173 | -32 | -30 | -1009 | -968 | N/A | N/A | 2.22 | -0.65 | 0.29 |
| Mammoth DAR | \$204.20 | 101 | 14 | -33 | 19 | 6 | 120 | 227 | -3 | -2 | 126 | 109 | -0.44 | 0.09 | 1.26 | 0.73 | 0.22 |
| Reno | \$1,215.75 | 71 | -20 | -14 | 9 | -6 | -1 | 39 | -42 | -22 | -1767 | -923 | 1.01 | 0.16 | 0.28 | -2.75 | 0.01 |
| Lancaster | \$1,292.25 | 64 | -5 | -20 | 7 | 13 | 2 | 61 | -10 | -10 | -484 | -458 | 0.68 | 0.15 | 0.36 | 0.09 | 0.01 |
| MMSA | \$0.00 | -7,038 | 0 | -2 | 0 | -1,654 | 0 | -8,694 | -137 | -113 | -555 | -441 | | | | | |

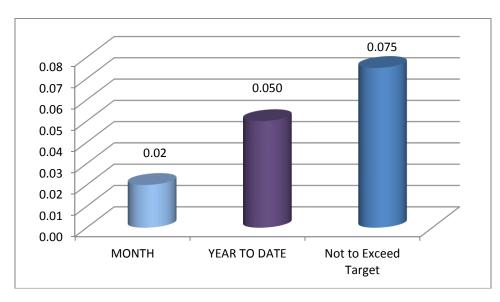
| | VARIANCE BY ROUTE (PERCENTAGE) – March 2019 to March 2018 | | | | | | | | | | | | | | | | |
|-----------------------|---|--------|------|-------|--------|--------|--------|-----------|--------|--------------------|-------|---------------------|-------------|-----------------|-----------------|-------------------|-----------------|
| Route | Fares | Adults | Snr | Dis | W/C | Child | Free | Total Pax | Yd Hrs | Total Svc Hours | Yd Mi | TOT SVC MILES | AVG FARE | REV/SVC MILE | PAX / SVC HR | MI / SVC HR | PAX / SVC MI |
| Mammoth Express | 28% | 38% | -16% | 100% | | 333% | -67% | 34% | -12% | -9% | -9% | -8% | -5% | 40% | 48% | 1% | 46% |
| Lone Pine Express | 7% | 6% | 17% | -37% | 500% | -33% | -100% | 10% | -3% | 2% | -8% | -3% | -3% | 10% | 8% | -10% | 13% |
| Lone Pine DAR | -14% | -45% | -22% | -17% | 44% | -3% | | -17% | -5% | -5% | -8% | -8% | 4% | -6% | -13% | -4% | -9% |
| Тесора | 13% | | 13% | | | | | 13% | 6% | 8% | -4% | -4% | 0% | 17% | 4% | -11% | 17% |
| Walker DAR | -54% | -100% | -84% | -39% | | | | -46% | -5% | -5% | -42% | -48% | -14% | -11% | -44% | -39% | 3% |
| Bridgeport to G'Ville | -47% | | -93% | | | | | -53% | 16% | 10% | 42% | 28% | 13% | -59% | -58% | 29% | -63% |
| Benton to Bishop | -41% | 0% | -50% | -67% | | | | -37% | -20% | -14% | -19% | -16% | -6% | -30% | -26% | -5% | -25% |
| Bishop DAR | -5.4% | -7.6% | 0.9% | 8.7% | -32.1% | -63.6% | -12.8% | -6.7% | -4.8% | -5.3% | -8.0% | -6.8% | 1.3% | 1.4% | -1.5% | -2.8% | 0.1% |
| Nite Rider | 16% | 19% | 61% | -16% | -41% | 400% | 22% | 16% | 10% | 10% | -5% | -9% | 0% | 27% | 6% | -14% | 27% |
| Mammoth FR | | 4% | | -88% | | 7% | | 4% | -3% | -3% | -8% | -8% | N/A | N/A | 8% | -5% | 13% |
| Mammoth DAR | 26% | 47% | 100% | -100% | | 200% | 108% | 60% | -2% | -1% | 18% | 18% | -21% | 7% | 62% | 19% | 36% |
| Reno | 14% | 22% | -23% | -29% | 900% | -25% | -25% | 8% | -13% | -8% | -13% | -8% | 6% | 24% | 17% | -6% | 17% |
| Lancaster | 21% | 24% | -7% | -48% | | 186% | 50% | 16% | -4% | -5% | -4% | -4% | 4% | 26% | 21% | 0% | 21% |
| MMSA | | -7% | | -50% | | -15% | | -8% | -6% | -5% | -2% | -2% | | | | | |

Customer Comments

There were four comments received for the month of March 2019.

- 3/13: Customer emailed wanting to give a compliment to driver Carl for driving safely and navigating the streets lined with huge snowbanks. Driver was also on time, polite, informative, and helpful.
- 3/13: Customer called and stated that he was walking southbound from Cerro Coso College
 in Mammoth with his dog and child. The bus driving in that area came very close to him,
 spraying him with cinders, and frightening them.
- 3/17: Passenger called to state that they felt our driver wasn't driving safely. Passenger said
 driver did not stop to let people off at more than one stop, left a stop 7 minutes early, and
 just wasn't very friendly to passengers.
- 3/18: Customer emailed that the Lancaster (395 South) bus did not come into the Inyokern Transfer Hub stop, and passed by on the highway and without stopping.
- 3/25: Mammoth local customer called to compliment driver Donnie on his consistently great customer service.

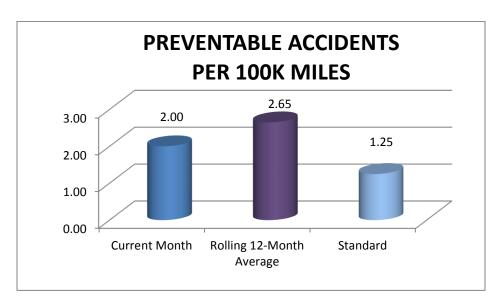
COMPLAINTS PER 1,000 PASSENGERS



Accident/Incidents

There were two preventable accidents in March 2019.

- 3/1: Driver sideswiped a parked SUV while pulling over next to Stop #75 on the Blue Line.
- 3/29: Driver hit a snow stake while avoiding another vehicle near the Village on the Blue Line.



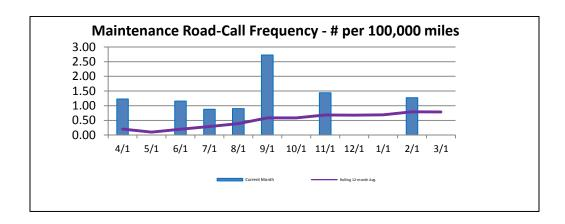
Missed Runs

There were approximately 15 missed/late runs in March 2019.

- 3/1: Blue line missed one trip due to collision.
- 3/3: Red line missed two trips due to driver call off.
- 3/5: Red Line missed one run due to road/weather conditions.
- 3/11: Blue line missed one run due to fueling delay.
- 3/26: Night Trolley ran at 30-minute intervals due to driver call off.
- 3/29: Blue line missed one trip due to mechanical issue.

Road Call Frequency

There were no Road Calls during the month of March 2019. The rolling 12-month road call frequency is 0.79 per 100,000 miles traveled.



Bishop Area Dial-A-Ride Wait Times

Wait times for the Bishop Area Dial-A-Ride (Mon. through Fri., 7:00 a.m. – 6:00 p.m.)

FEBRUARY 2019

| | | PERCENT | GOAL |
|--------------------------------|-------|---------|--------------|
| IMMEDIATE RESPONSE TRIPS | | | |
| Total Trips: | 2,200 | 79.4% | |
| Average Wait Time (min.): | 13 | | < 20 Minutes |
| Trips > 30 Minute Wait: | 106 | 4.8% | < 5% |
| | | | |
| ADVANCE RESERVATION TRIPS | | | |
| Total Trips: | 570 | 20.6% | |
| On Time Trips (± 10 min.) | 461 | 80.9% | |
| | | | |
| TOTAL SCHEDULED TRIPS | 2,770 | | |
| No-Shows Including Checkpoints | 229 | 8.3% | |
| No-Shows Excluding Checkpoints | 141 | 5.1% | |
| Cancellations | 91 | 3.3% | |
| | | | |